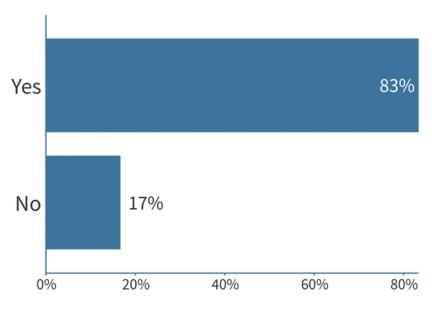
### 2017 Annual Training Poll of NationalSBEAP.org

**Polls**: 27

Participants: 23

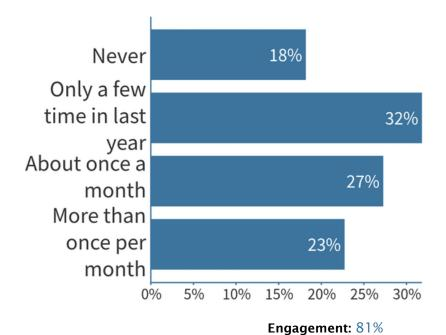
Average engagement: 82%

### 1. Have you used the National SBEAP website?

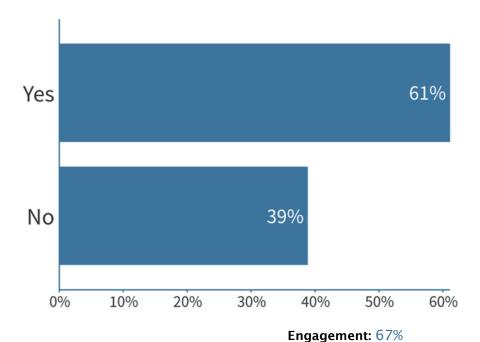


**Engagement: 67%** 

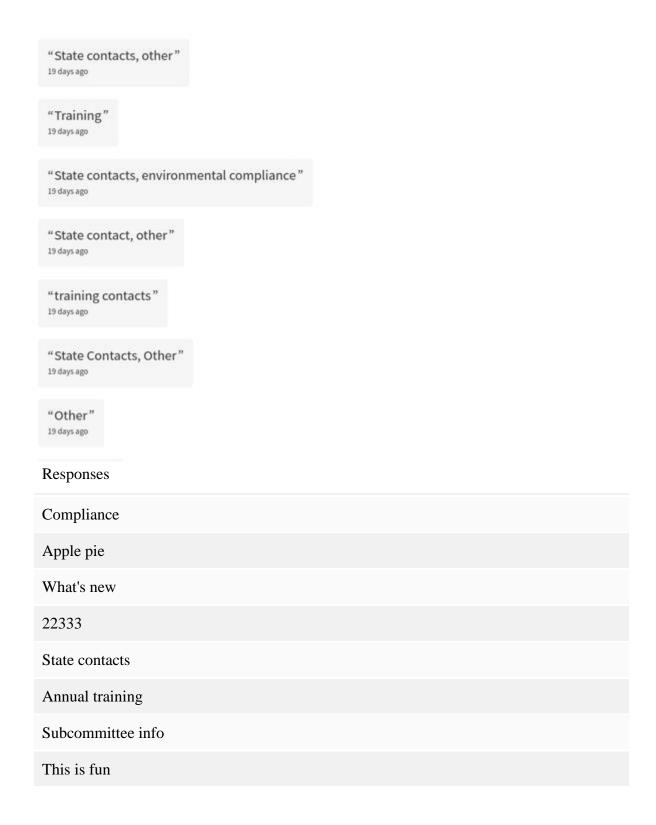
### 2. How often do you use the National SBEAP.org website?



### 3. Does your program Website link to the national site?



4. What two sections of the Website do you use the most? for example, State contacts, environmental compliance, calendar, industry sectors, other



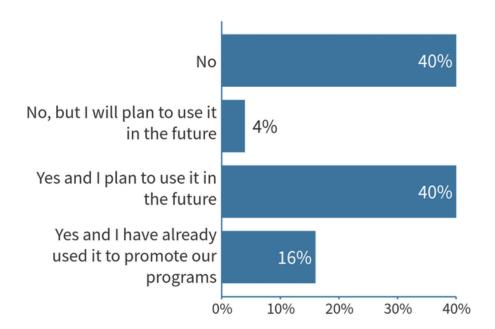
Responses
Environmental compliance, committee
State contacts
Great job
Industry sector
Calendar environmental compliance
Industrial sectors
Hi Nancy!
State contacts, compliance
Environmental compliance
Calendar
Other
State Contacts, Other
training contacts
State contact, other
State contacts, environmental compliance
Training
State contacts, other
State contacts and autobody
State contacts, calendar
Industry sector, calendar
"About us" and "state contacts"
State contacts
Calendar

#### Responses

Industry sector, contacts
Other
State contacts
Contacts calendar
Other

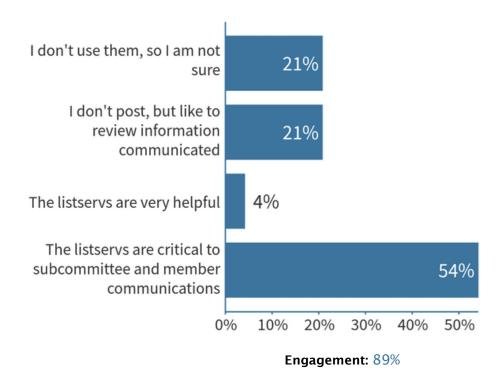
**Engagement: 96%** 

## 5. Before yesterday's presentation, did you realize the National flier had been published?

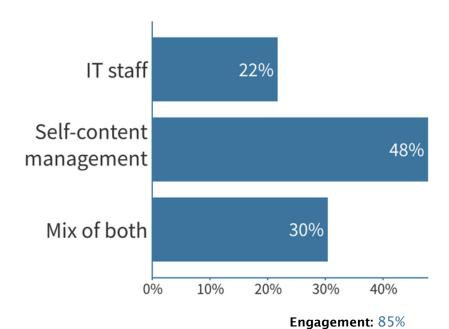


**Engagement: 93%** 

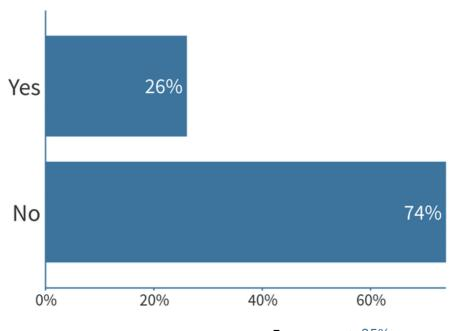
### 6. Are the Nationalsbeap.org listservs useful?



### 7. Do you have IT staff to manage content or do you do it yourself?

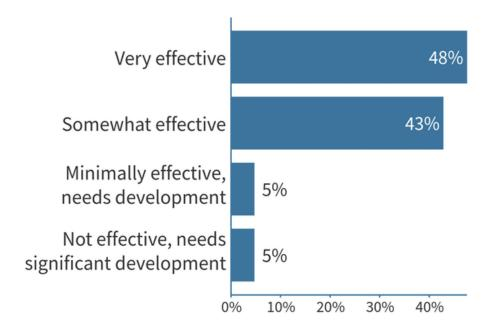


### 8. Does your program follow @nationalsbeap on Twitter?



Engagement: 85%

# 9. Rank the overall effectiveness of the nationalsbeap.org features and related service hosted by K-State.



**Engagement: 78%**